50 HZ & 60 HZ

GAS SOLUTIONS

CONTINUOUS | NATURAL GAS GENSETS 1160 - 2000 kW

STAND-BY & PRIME | NATURAL GAS GENSETS 17 - 1320 kVA

STAND-BY & PRIME | LPG GENSETS 17 - 970 kVA











About Us











The roots of Kazanci Holding were established in 1950's. Embracing principles of "customer satisfaction and reliance" as its main priority, Kazanci Holding has been one of the leading firms in the Turkish energy market with manufacturing generating sets, natural gas distribution and installation-operation of power plants.

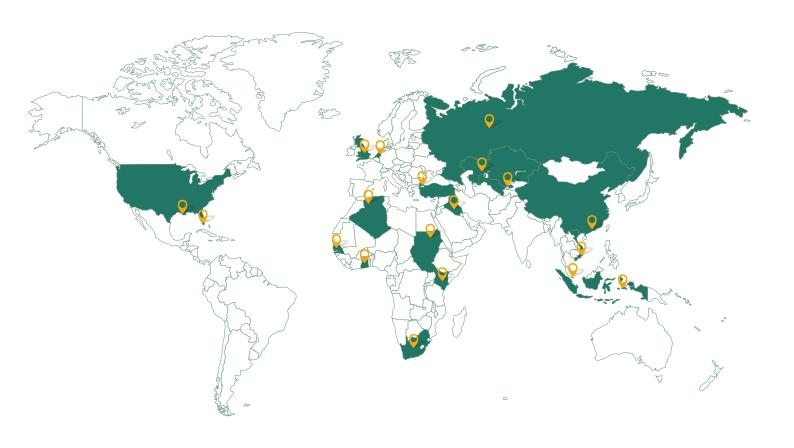
Since its foundation in 1984, being the leading company in the Turkish market; Aksa Power Generation takes place among the top 200 industrial enterprises and exporter firms in Turkey.

In addition, Aksa is rightfully proud of being one of the leading gensets manufacturers in the world with the total amount of 40.000 gasoline, diesel and natural gas generating sets ranging from 1 to 3125 kVA manufactured per year in its four production facilities, one of in Cerkezkoy - Turkey, Changzhou - China, Louisiana - The U.S.A. and two trade centers in Rotterdam - The Netherlands and Dubai - U.A.E.

Today, exporting more than %50 of its production, Aksa Power Generation progresses towards the goal of success globally. With its 24 overseas offices, 1 representative office, Aksa supplies generating sets all around the world. Aksa Power Generation keeps continually investing in technology to be a pioneer of innovation.

Global locations

We are proud of being one of the leading gensets manufacturers in the world.



5

production and trade facilities;

- · Louisiana, **U.S.A.**
- · Cerkezkoy, **Turkey**
- · Changzhou, China
- · Rotterdam, Netherlands
- · Dubai, UAE

40K

total amount of genset manufacturing capacity per year

178

countries where **Aksa makes sales**



Stand-by
17 kVA

Rich Burn

	Model		Power kVA (Cosp 0,8)		Cylinder Number	Frequency	Engine	Aspiration	Gas Pressure	Cooling	Governor	Gas Consumption	Alternator
		Stand-by	Prime	Model	and Type	rrequericy	Speed	Aspiration	mbar	System	Type	m³/h. at %100	Model
	ABG 17	17	15	Vanguard	V2	-	3000	Naturally Aspirated	20	Air Cooled	Mechanic	6,3	ECO3



Natural Gas Gensets

Stand-by & Prime 158 - 428 kVA

Model	Po\ kVA (Co		Engine	Cylinder Number	Frequency	Engine	Aspiration	Gas Pressure	Cooling	Governor	Gas Consumption	Alternator
Model	Stand-by	Prime	Model	and Type	rrequericy	Speed	Aspiration	mbar	System	Type	m³/h. at %100	Model
ADG 158	158	143	GE08TI	61	50Hz	1500	Turbo Charged	300	Water Cooled	Electronic	31,8	ECP34
ADG 210	210	190	GE12TI	61	50Hz	1500	Turbo Charged	300	Water Cooled	Electronic	43,4	ECO38
ADG 275	275	250	GV158TI	V8	50Hz	1500	Turbo Charged	300	Water Cooled	Electronic	58,4	ECO38
ADG 350	350	320	GV180TI	V10	50Hz	1500	Turbo Charged	300	Water Cooled	Electronic	74,7	ECO40
ADG 415	415	375	GV222TI	V12	50Hz	1500	Turbo Charged	300	Water Cooled	Electronic	95,2	ECO40





Stand-by & Prime 25 - 1320 kVA

	Pov kVA (Co	wer osφ 0,8)	Engine	Cylinder		Engine		Gas	Cooling	Governor	Gas	Alternator
Model	Stand-by	Prime	Model	Number and Type	Frequency	Speed	Aspiration	Pressure mbar	System	Туре	Consumption m³/h. at %100	Model
APG 25	25	NA	2.4L	41	50Hz	1500	Naturally Aspirated	300	Water Cooled	Electronic	10,7	ECP28
APG 50	50	45	4,3L (4x)	6V	50Hz	1500	Naturally Aspirated	300	Water Cooled	Electronic	14,1	ECP32
APG 80	80	1	5,7LT	8V	50Hz	1500	Turbo Charged	300	Water Cooled	Electronic	23,9	ECP32
APG 105	105	1	5.7LT CAC	8V	50Hz	1500	Turbo Charged	300	Water Cooled	Electronic	31,4	ECP34
APG 135	135	1	8.8LT CAC	8V	50Hz	1500	Turbo Charged	300	Water Cooled	Electronic	44,8	ECP34
APG 165	165	1	8.8LT CAC	8V	50Hz	1500	Turbo Charged	300	Water Cooled	Electronic	44,8	ECP34
APG 180	180	1	8.8LT CAC	8V	50Hz	1500	Turbo Charged	300	Water Cooled	Electronic	44,8	ECP34
APG 270	270	250	13 L	61	50Hz	1500	Turbo Charged	300	Water Cooled	Electronic	73	ECP38
APG 300	300	275	14.6L	V8	50Hz	1500	Turbo Charged	300	Water Cooled	Electronic	71,1	ECO38
APG 440	440	375	21.9L	V12	50Hz	1500	Turbo Charged	300	Water Cooled	Electronic	99	ECO40
APG 500	500	NA	21.9L HO	V12	50Hz	1500	Turbo Charged	300	Water Cooled	Electronic	126,92	ECO40
APG 680	680	580	32L	V12	50Hz	1500	Turbo Charged	300	Water Cooled	Electronic	160	ECO40
APG 825	825	720	40L	V12	50Hz	1500	Turbo Charged	300	Water Cooled	Electronic	183	ECO40
APG 1100	1100	1000	53L	V16	50Hz	1500	Turbo Charged	300	Water Cooled	Electronic	259	ECO43





Stand-by & Prime 25 - 1320 kVA


Model	Pov kva (Co	ver osφ 0,8)	Engine	Cylinder	_	Engine		Gas	Cooling	Governor	Gas	Alternator
Model	Stand-by	Prime	Model	Number and Type	Frequency	Speed	Aspiration	Pressure mbar	System	Туре	Consumption m³/h. at %100	Model
APG 33-6	33	NA	2.4L	41	60Hz	1800	Naturally Aspirated	300	Water Cooled	Electronic	9,7	ECP28
APG 60-6	60	55	4,3L (4x)	6V	60Hz	1800	Naturally Aspirated	300	Water Cooled	Electronic	17,4	ECP32
APG 100-6	100	-	5,7LT	8V	60Hz	1800	Turbo Charged	300	Water Cooled	Electronic	28,7	ECP32
APG 120-6	120	-	5.7LT CAC	8V	60Hz	1800	Turbo Charged	300	Water Cooled	Electronic	30,3	ECP34
APG 165-6	165	-	8.8LT CAC	8V	60Hz	1800	Turbo Charged	300	Water Cooled	Electronic	55	ECP34
APG 200-6	200	-	8.8LT CAC	8V	60Hz	1800	Turbo Charged	300	Water Cooled	Electronic	55	ECP34
APG 210-6	210	-	8.8LT CAC	8V	60Hz	1800	Turbo Charged	300	Water Cooled	Electronic	55	ECP34
APG 320-6	320	325	13L	61	60Hz	1800	Turbo Charged	300	Water Cooled	Electronic	78	ECO38
APG 380-6	380	480	14.6L	V8	60Hz	1800	Turbo Charged	300	Water Cooled	Electronic	87,9	ECO38
APG 525-6	525	700	21.9L	V12	60Hz	1800	Turbo Charged	300	Water Cooled	Electronic	131,1	ECO40
APG 640-6	640	NA	21.9L HO	V12	60Hz	1800	Turbo Charged	300	Water Cooled	Electronic	167,3	ECO40
APG 825-6	825	890	32L	V12	60Hz	1800	Turbo Charged	300	Water Cooled	Electronic	196	ECO40
APG 990-6	990	712	40L	V12	60Hz	1800	Turbo Charged	300	Water Cooled	Electronic	252	ECO40
APG 1320-6	1320	1180	53L	V16	60Hz	1800	Turbo Charged	300	Water Cooled	Electronic	324	ECO43





Stand-by & Prime 25 - 1320 kVA

	Po\ kVA (Co		Engine	Cylinder	_	Engine		Gas	Cooling	Governor	Gas	Alternator
Model	Stand-by	Prime	Model	Number and Type	Frequency	Speed	Aspiration	Pressure mbar	System	Type	Consumption L./h. at %100	Model
APG 28-LPG	27,5	NA	2.4L	41	50Hz	1500	Naturally Aspirated	300	Water Cooled	Electronic	3,5	ECP28
APG 50 LPG	50	46	4,3L (4x)	6V	50Hz	1500	Naturally Aspirated	300	Water Cooled	Electronic	21,6	ECP32
APG 75 LPG	75	68	5,7L NA	8V	50Hz	1500	Naturally Aspirated	300	Water Cooled	Electronic	33,9	ECP32
APG 95 LPG	95	1	5.7LT CAC	8V	50Hz	1500	Turbo Charged	300	Water Cooled	Electronic	42,5	ECP34
APG 110 LPG	110	-	8.8LT CAC	8V	50Hz	1500	Turbo Charged	300	Water Cooled	Electronic	59,8	ECP34
APG 155-LPG	155	-	8,8LT CAC	61	50Hz	1500	Turbo Charged	300	Water Cooled	Electronic	59,8	ECP34
APG 180-LPG	180	180	10LT	61	50Hz	1500	Turbo Charged	300	Water Cooled	Electronic	77,7	ECP38
APG 300-LPG	300	255	21.9L	V12	50Hz	1500	Turbo Charged	300	Water Cooled	Electronic	108,7	ECO38
APG 440-LPG	440	385	32L	V12	50Hz	1500	Turbo Charged	300	Water Cooled	Electronic	173	ECO40
APG 540-LPG	540	460	40L	V12	50Hz	1500	Turbo Charged	300	Water Cooled	Electronic	215	ECO40
APG 825-LPG	825	740	53L	V16	50Hz	1500	Turbo Charged	300	Water Cooled	Electronic	308	ECO40





Stand-by & Prime 25 - 1320 kVA

Model	Pov kVA (Co		Engine	Cylinder Number	Frequency	Engine	Aspiration	Gas Pressure	Cooling	Governor	Gas Consumption	Alternator
Model	Stand-by	Prime	Model	and Type	ricquency	Speed	Aspiration	mbar	System	Туре	L./h. at %100	Model
APG 33-6-LPG	33	NA	2.4L	41	60Hz	1800	Naturally Aspirated	300	Water Cooled	Electronic	20,9	ECP28
APG 60-6 LPG	60	55	4,3L (4x)	6V	60Hz	1800	Naturally Aspirated	300	Water Cooled	Electronic	25,7	ECP32
APG 110-6 LPG	110	-	5.7LT CAC	8V	60Hz	1800	Turbo Charged	300	Water Cooled	Electronic	52,5	ECP34
APG 180-6 LPG	180	-	8.8LT CAC	8V	60Hz	1800	Turbo Charged	300	Water Cooled	Electronic	72,5	ECP34
APG 375-6-LPG	375	315	21.9L	V12	60Hz	1800	Turbo Charged	300	Water Cooled	Electronic	103,2	ECO38
APG 525-6-LPG	525	450	32L	V12	60Hz	1800	Turbo Charged	300	Water Cooled	Electronic	210	ECO40
APG 645-6-LPG	645	550	40L	V12	60Hz	1800	Turbo Charged	300	Water Cooled	Electronic	286	ECO40
APG 970-6-LPG	970	870	53L	V16	60Hz	1800	Turbo Charged	300	Water Cooled	Electronic	395	ECO40



Cogeneration and Trigeneration Systems

Advantages of Cogeneration and Trigeneration Systems

- Increased efficiency of energy conversion and use.
- Lower emissions to the environment, in particular of CO2, the main greenhouse gas.
- Large cost savings, providing additional competitiveness for industrial and commercial users, and offering affordable heat for domestic users.
- An opportunity to move towards more decentralised forms of electricity generation, where plants are designed to meet the needs of local consumers, providing high efficiency, avoiding transmission losses and increasing flexibility of system use. This will particularly be the case if natural gas is the energy carrier.
- An opportunity to increase the diversity of generation plant, and provide competition in generation.
- Increased employment a number of studies have now concluded that the development of CHP systems is a generator of jobs.

COGENERATION



TRIGENERATION







SALES | INVESTMENT | RENTAL | MODEL | MODEL | MODEL | MODEL |

















Natural Gas Generators

Continuous 1,160 kW - 2,000 kW

Lean burn / High efficiency

	Model	ACG1160	ACG1160 LMN**	ACG1540	ACG2000
	Power kw (Cosφ 1)	1160	1160	1540	2000
Er	ngine Model	QSK60-SURF	QSK60-SURF	QSK60-OSPREY	HSK78
	Cooling System	Water Cooled	Water Cooled	Water Cooled	Water Cooled
	Aspiration	Turbo Charged	Turbo Charged	Turbo Charged	Turbo Charged
Er	ngine Speed	1500	1500	1500	1500
Freq	uency / Voltage	50Hz / 400V	50Hz / 400V	50Hz / 400V	50Hz / 400V
Cyli	nder Number and Type	V16	V16	V16	V12
Go	overnor Type	Electronic	Electronic	Electronic	Electronic
G	as Pressure	300 mbar	300 mbar	300 mbar	300 mbar
E	fficiency				
ncy	100% of Rated Load	39.2%	39.2%	43.6%	44.2%
Electrical Efficiency ISO3046/1, percent	90 % of Rated Load	38.7%	38.7%	43.2%	43.8%
ctrical 03046/	75 % of Rated Load	37.9%	37.9%	42.6%	43.0%
Ele ISC	50 % of Rated Load	35.3%	35.3%	40.2%	40.7%
ency	100% of Rated Load	40.7%	40.7%	45.1%	45.7%
al Efficie 1, perce	90 % of Rated Load	40.3%	40.3%	44.7%	45.1%
echanical Efficiency ISO3046/1, percent	75 % of Rated Load	39.5%	39.5%	44.1%	44.6%
Med ISC	50 % of Rated Load	36.8%	36.8%	41.6%	42.1%

^{**:} Low Methane Number

Mecc Alte Alternators

Standarts

Alternators are designed and produced within an ISO 9001 environment. The entire series is manufactured according to, and complies with, the most common specifications such as CEI 2-3, IEC 34-1, EN 60034-1, VDE 0530, BS 4999-5000, NF 51.111, CAN/CSA-C22.2 No14-95-No100-95, NEMA MG 1-2011, ISO 8528-3. Other standards such as UL1446, UL 1004/4 and /B are available on request.

Windings and Performances

Winding	Stan	dard
Configurations	12 wire Reconnectable	6 wire Reconnectable
ECO40 to ECO46	Std	Option
Insulation materials	Class H	Class H
High efficiency	Std	Std
High motor starting	>300%	>300%
THD (Total Harmonic Distortion)	Typically <3.5% full load L-L	Typically <3.0% full load L-L

Winding Protection

There are various degrees of protection for the windings following the standard impregnation process, as can be seen here. The TOTAL or TOTAL+ butadienic black flexible coating is recommended for arduous applications.

Winding Configurations	STANDARD	STANDARD+	GREY	TOTAL (3% de-rate may apply on certain models)	TOTAL+ (3% de-rate may apply on certain models)
ECP34 to ECO46	-	-	Std	Option	Option



Protection for Environment

In addition to protection on the windings themselves, the alternators can have increased ingress protection. Standard levels are IP23 with further upgrades available to include inlet filters, IP43 and IP45: 7% de-rates apply on inlet filters and IP43 protection. 20-30% de-rates apply for IP45 depending on alternator model. Additional air exit louvres (called IP23+) are optionably retrofittable in the overall ECP32 to ECO 46 range, in order to comply to the most strict marine regulations.

Mecc Alte Alternators

Terminals and Terminal Box


Alternators are designed and produced within an ISO 9001 environment. The entire series is manufactured according to, and complies with, the most common specifications such as CEI 2-3, IEC 34-1, EN 60034-1, VDE 0530, BS 4999-5000, NF 51.111, CAN/CSA-C22.2 No14-95-No100-95, NEMA MG 1-2011, ISO 8528-3. Other standards such as UL1446, UL 1004/4 and /B are available on request.





Optional PMG3

PMG3 can be retro fit or factory fit on ECO 40, 43 and 46 series. This smart MeccAlte design allows an easy fix kit, through a tapered cone coupling and a simple replacement of the rear air louvre. PMG3 is also available on ECO 38, when ordered from the factory. The complete AVR range is fully compatible with both MAUX and PMG3 systems, this minimises spare part management and flexibility of stock as one AVR suits all applications. The PMG3 is delivering the same amount of kVA available with the MAUX.



Excitation and Regulation Systems

All ECP/ECO series have MAUX auxiliary winding to power the digital regulator. Both DSR and the DER1 are available to connect to PC through the DxR2 USB interface and DxR TERMINAL software to interrogate/download alarms & settings for analysis or for cloning other regulators. DER2 has got an integrated USB connection and can be connected to the PC without any optional connection boards. More settings such as LAMS, digital RAM based synchronous external control and soft start are obtainable through the DxR connection. Simple analogue potentiometers are available for the more usual adjustments.

Excitation Systems	DSR	DERI	DER2
ECP3 to ECO38	Std	Option	Option
ECO40 to ECO46	Class H	Std	Option
Parallel Operation	\checkmark	\checkmark	√
Mains Parallel	\checkmark	\checkmark	√
3 Phase Sensing (rms)	-	\checkmark	√
Accuracy	+/-1%	+/-0.5%	+/-0.5%
Remote Voltage Control	\checkmark	\checkmark	\checkmark
Alarm Log	√	√	√
Analogue and Digital Configurable	\checkmark	V	\checkmark
LAMS (Load Acceptance V/f)	√	√	√
APO (Active Protection Output)	\checkmark	V	\checkmark
Soft Start	√	√	√
High dynamic response	-	-	\checkmark
USB connection without external boards	-	-	√

Control Panels

		Panel M	1odels*
	Main Features	P 732	P 612
	Control with	DSE7320 MKII	DSE 6120 MKIII
	Modes: Stop/Auto/Manual/Test/Start	•	•
	LCD display Scroll push-button	•	•
Operation	Eventlog push button	250	100
operation.	Menu navigation buttons	•	•
	Transfer to mains button Transfer to generator button	•	•
	Emergency stop push-button	•	•
	3 Phase voltage UV, VW, WU	•	•
	Neutral NU, NV, NW	•	•
	3 Phase current U, V, W	•	•
	Frequency	•	•
Genset	Total kVA	•	•
Instruments	Total kW	•	•
	Power factor Cosf kVAr	•	
	kWh, kVAh, kVArh	•	•
	Phase sequence	•	x
	Earth current	•	×
Maine	3 Phase voltage L1L2, L2 L3, L3L1	•	•
Mains Instruments	Neutral NL1, NL2, NL3	•	•
	Frequency	•	•
	Oil pressure	•	•
	Coolant temperature Run time	•	•
Engine	Speed in RPM	•	•
Instruments	Battery voltage	•	•
	Fuel Level	0	0
	Engine maintenance due	•	•
	Low oil pressure	•	•
	High engine temperature	•	•
Engine	Under / Over speed	•	•
Shut Down	Low water level	•	۰
Protection	Fail to start	•	•
	Stop failure Emergency stop	•	•
	Oil pressure sensor open	•	•
	Charge fail		•
	Low oil pressure	•	•
Engine	High engine temperature	•	•
Pre-alarms	Low engine temperature	•	•
Warning	Low/ High battery volts	•	•
	Under speed	•	•
	Low fuel level Under / Over volt		•
	Under / Over frequency	•	•
	Over current	•	•
Alternator	kW over load	•	•
Shut Down	Unbalanced Load	•	x
Protection	Negative phase sequence	•	×
	Earth fault	0	x
	Phase rotation	•	×
	Short circuit	•	•
Alternator	Under / Over volt Under / Over frequency	•	•
Pre-alarms	kW over load	•	0
	Negative phase sequence	•	x
	Under / Over volt	•	•
Mains Failure	Under / Over frequency	•	•
	Out of limit	•	•
Auto	ATS change - over control	•	•
	Remote start	•	•
	Static battery charger	•	•
Miscollanages	Water preheating control Alarm buzzer	•	•
Miscellaneous	RS 232 communication	•	×
	RS 485 communication	•	×





LED: Icon Display

• Standard o Optional X Not Available

^{*} DEIF, ComAp ve Siemens PLC markalarının hepsi ile dizayn yapılabilir.

Sound Proof Canopies

		Dimensions	
Canopy Model	Length	Width	Height
	mm.	mm.	mm.
AK 10	1850	910	1181
AK 11	1955	910	1171
AK 20	2100	960	1441
AK 21	2096	1030	1290
AK 30	2466	1010	1553
AK 40	3100	1113	1811
AK 49	3402	1147	2032
AK 50	3402	1217	2032
MS 60	3960	1356	2167
MS 70	4460	1606	2547
MS 80	4810	1606	2615
MS 85	5297	1606	2656
MS 86	5410	1864	2654
MS88 - AD1015	5513	2260	2655
AK 90	6500	2200	2353
AK 91	5920	2200	2353/ 3328
AK 96	7500	2300	2500
AK 98	9000	2270	2500 / 3170
AK 99	9000	2800	3300 / 4800
AK 100	9633	2800	3300 / 4700



General Specifications of Silent Type Enclosure

AK 10 - 50 and MS 60 - 88 Models

- Modular design.
- Soundproofed canopy kit.
- Anti corrosion powder coated phosphate priming.
- Colour black / yellow (RAL 9005 / RAL 1003).
- Insulated with acoustic foam lining.
- Two and four point lifting capability for full weight.
- Heat shield protection.
- Lockable doors with key.
- · Protective mesh for rotating parts.
- Exterior emergency stop push button.
- Residential silencer inside canopy.
- Thermally insulated engine exhaust system.
- Doors on each side.
- Panel window.
- Access to radiator filling or cap.
- Oil drains and breather (sump) extended outside canopy
- On road trailer for soundproofed canopy is available.
- Aksa makes its generating sets' noise level tests in
- accordance with directive 2000/14/EC validation of the noise level test has been approved by the notified body Szutest.
- MS 80, 85, 88 lifting hooks should be removed during transportation for 40 Ft high cube container

AK90 to AK99 Models

- Modular design.
- Require a concrete pad.
- Model AK 99 enclosure is drop over style.
- Body made from steel components treated with polyester powder coating.
- · Acoustic fire retardant foam is covered inside the
- · enclosure.
- Easy access to all service points and integrated ladder.
- The enclosure have four lifting points.
- Cooling fan and battery charging alternator guarded.
- Control panel viewing window in a lockable access door.
- Colour black / yellow (RAL 9005 / RAL 1003).
- · Sump oil draining manual pump.
- Breather (sump) extended outside the enclosure.
- Enclosure floor is covered with chequered aluminium plates (AK90-AK98)

Containers


General Specifications of Silent Type Containers

- Four sizes are avaliable: 20, 30, 40 feet High Cube containers.
- Sandwich mineral wool attenuation for wall and ceiling.
- Ribbed aluminium sheet internal floor.
- Large lockable doors.

- Acoustic baffles for the air inlet and outlet.
- Residential silencer with stainless steel flexible bellows.
- Ceiling mounted fluorescent light fittings.
- White paint finishing (RAL 9010).

Enclosures Model	Dimension		
	Length	Width	Height
	mm.	mm.	mm.
SC20	6060	2440	2591
SC30	9130	2440	2600
SCH30	9130	2440	2800
SC40	12200	2440	2600
SCH40	12200	2440	2800





Branch offices and Warehouses



ALGERIA

EURL AKSA Générateurs Algérie Zone Industrielle Qued Smar, Lot No:55, Harrach CP:16270 Alger / Algeria T : +213 (0) 555 01 27 00 - 04 M: contact@aksa-dz.com

CHINA

Aksa Power Generation Co. Ltd. No.19 Tongjiang North Road, New District, Changzhou / China T: + 86 (0) 519 851 50 205 M: sales@aksapowergen.com



CHANA

Aksa Power Generation (Ghana) PT MC.4 Tema Motorway Industrial Area Extention off Spintex RD, Accra / Ghana T: +233 206 99 88 00 M: info@aksaghana.com



INDONESIA

Menara palma Lantai 3 unit 3-03 jalan HR Rasuna Said Blok X2 Kav.6 Kelurahan Kuningan Timur Kecamatan Setabudi Jakarta Selatan, Jakarta, INDONESIA T: 021 579 57 590

M: info@aksaindonesia.co.id



IRAQ

RUSSIA

Aksa Russia

U.A.F.

119530, Moscow Ochakovskoe Highway, 34, BC 'WEST PARK',

Power Generation FZE PLOT NO: S20128 Jebel Ali Free

Zone, Po Box:18167 Dubai / UAF

T: + 971 4 880 91 40 M: sales@aksa.ae

Office A308/3 Russia

T: +7 495 710 88 62 M : info@aksarussia.ru

Aksa Power Generation (Iraq) English Village House No:353 Arbil / Iraq + 964 (0) 770 761 12 20 M- export@aksa.com ti



KENYA

Aksa Kenya Sunflag Industrial Park No.3 Mombasa Rd. P.O. Box 196-00519 Nairobi, Kenya T: +254 792 423 559



KAZAKHSTAN

Aksa Kazakhstan 89a, Suynbai ave., Almaty / Kazakhstan T: +7 727 338 48 47 M: info@aksakz.kz

SOUTH AFRICA

Johannesburg / South Africa T: +27 60 774 64 88 M: infoldaksa.co.za

Aksa Power Generation (South Africa)

109 Roan Crescent, Corporate Park North, Randjespark, Midrand



NETHERLANDS

Merwedestraat 48P 3313CS, Dordrecht / Netherlands T: +31 (0) 78-204 9129 M: sales@aksaeurope.com



SUDAN

Aksa Sudan Sudan, Khartoum State, Khartoum, Ryad, Omak Street block 8, Building



Number 4, East Side M: sales@aksa.ae



UZBEKISTAN

Aksa Uzbekistan 18/1, Oybek str., Mirobod distr., Tashkent, Uzbekistan T: +998 78 150 27 47 M: info@aksa.uz



SINGAPORE Aksa Far Fast(Pte) Ltd

639103 Singapore T: + 65 6863 2832 M: aksafe@aksafareast.com.sg



Aksa USA 371 Exchange Street West Monroe, LA 71292 T: +1 318 855 83 77 M: sales@aksausa.com

U.S.A.



Road, Bardon Hill Coalville estershire, LE67 ISZ / U.K. T: + 44 (0) 1530 837 472 M: info@aksauk.com

U.K.



Aksa International (UK) Ltd Unit 6, Pine Court Walker

VIETNAM Power Generation FZE PLOT NO: S20128 Jebel Ali Free Zone, Po Box:18167 Dubai / UAE T: + 971 4 880 91 40 M: sales@aksa.ae

Factories



TURKEY

Yıldırım Beyazıt Osb Mh. 8. Cd. No:1/2/A - 1/3A 59850, Tekirdağ T: + 90 282 737 96 00 F- aksafdaksa com tr

NETHERLANDS

Merwedestraat 48P 3313CS,



CHINA

No.19 Tongjiang North Road, New District, Changzhou / China T: + 86 (0) 519 856 01 250 F: + 86 (0) 519 851 50 132 M: aksaldaksapowergen.com



371 Exchange Street West Monroe, LA 71292 T: +1 318 855 83 77 F: +1 318 855 83 81 M- sales@aksausa.com

U.S.A.

Service & Rental

Trade Centers

U.A.E.

Power Generation FZE Po Box:18167 Jebel Ali Free Zone Warehouse No.RA08 / LC07 - Dubai / UAE Dordrecht / Netherlands' T: +31 (0) 78-204 9129 T: + 971 4 880 91 40 F: + 971 4 880 91 41 e-mail: sales@aksa.ae

TURKEY Murat Bey Beldesi,

Güney girişi Cad. No:8 34540 Catalca / ISTANBUL T: +90 212 887 12 12 F: +90 212 887 15 25 M: aksakiralama@aksakiralama.com.tr



U.A.E.

Power Generation FZE Po Box:18167 Jebel Ali Free Zone Warehouse No.RA08 / LC07 - Dubai / UAE T: + 971 4 880 91 40 F: + 971 4 880 91 41 e-mail: sales@aksa.ae

POWER YOUR FUTURE

TURKEY

Yıldırım Beyazıt Osb Mh. 8. Cd. No:1/2/A - 1/3A, 59850 Çerkezköy / Tekirdağ aksa@aksa.com.tr

NETHERLANDS

Merwedestraat 48P 3313CS, Dordrecht/Netherlands T: +31 (0) 78-204 9129 sales@aksaeurope.com

U.S.A.

371 Exchange Street West Monroe, LA 71292 T: +1 318 855 83 77 sales@aksausa.com

CHINA

No:19 Tongjiang North Road Changzhou New District, Changzhou / China T: + 86 519 851 502 05 aksa@aksapowergen.com

U.A.E.

Plot No. S20128 Jebel Ali South Zone, Po Box 18167 Dubai, United Arab Emirates T: +971 4 8809140 sales@aksauae.com